

2024 BUDGET



BUDGET AT A GLANCE

\$50.2M

Budgeted for 2024

18.1%

Increase over 2023

4.2%

Base municipal funding increase

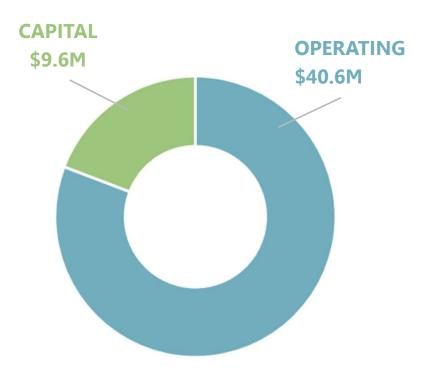
\$20.6M

Anticipated program revenues

1,100

Employees, including 151 full-time staff







MOMENTUM PRIORITIES



NATURAL HAZARDS AND WATER



SCIENCE, CONSERVATION AND RESTORATION



EDUCATION,
EMPOWERMENT
AND ENGAGEMENT



NATURE AND PARKS



KEY MILESTONES & METRICS



Of major permits issued within 90 days



Real-time rain gauges in CH's network



Hectares of land restored year to date



320+ landowner collaborations

1M+ annual park visitors projected

52K+ students from 19 school boards projected

\$17.1M self-sustaining park revenue



POPULATION

681,000 people reside within our jurisdiction



LAND

11,000+ acres owned, protected and managed



WATERSHED

261,600 acres make up CH's watershed



PERMITTING & PLANNING

NATURAL HAZARDS & WATERSHED MANAGEMENT

CONSERVATION LANDS

CORPORATE ADMINISTRATION & OPERATIONS



Flood Hazard Mapping

88% of watershed flood hazard mapping underway or completed, most recently for Urban Milton & East Burlington Creeks



Minor Permits

94% of minor permits approved within 30 days YTD



PERMITTING & PLANNING

NATURAL HAZARDS & WATERSHED MANAGEMENT

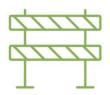
CONSERVATION LANDS

CORPORATE ADMINISTRATION
& OPERATIONS



Dams & Channels

\$310.5M asset value, with \$1.3M annual lifecycle costs



Capital Improvements

5 major dam and channel capital repair projects in 2023, including at Scotch Block, Hilton Falls, and Mountsberg dams



Flood Forecasting & Warning

70% of CH's jurisdiction covered by realtime rain gauge/climate stations, with two new stations under development



NATURAL HAZARDS & WATERSHED MANAGEMENT

600+

Watershed monitoring sites

3000+

Hazard trees removed

108,000+

Trees & shrubs planted (27% above 2023 target)



Community tree planting at **Hidden Valley Park**, delivered with City of Burlington and Cootes to Escarpment EcoPark System as part of an ecological corridor enhancement project along Grindstone Creek.



NATURAL HAZARDS & WATERSHED MANAGEMENT

Example Projects:

- Rattlesnake Point Stream Crossing Replacement & Creekbank Stabilization
- Root's Ridge 10.7 hectare Wetland, Forest & Meadow Restoration
- Cootes to Escarpment Restoration Projects, resulting in 11,000 trees and shrubs planted in Halton Region





PERMITTING & PLANNING

NATURAL HAZARDS & WATERSHED MANAGEMENT

CONSERVATION LANDS

CORPORATE ADMINISTRATION & OPERATIONS



158,000+

Hours of education programming



12,000

Park members



70+

Programs and events offered



CONSERVATION LANDS



ACCESS TO NATURE

10+ AODA projects completed in 2023, and \$280K raised through our annual gala 3750 /

Participants in WOW Camps

\$8.4M

In gross revenues for Glen Eden – a record high

PARKS FULLY SELF-FUNDED

260,000

Glen Eden ski hill visits











CONSERVATION LANDS

400

Free memberships with Parks Pass It On

1750+

Participants in CH outreach programs

3600

Students engaged through the **Halton Children's Water Festival**

41

Classes participating in From the Ground **Up**, planting over 1200 trees and shrubs





CONSERVATION LANDS



RESPONDING TO RISING DEMAND

\$36.9M earmarked in the capital forecast for major development projects at Crawford Lake and Kelso



Feasibility studies completed for Area 8 and Crawford Lake, and an active study is underway for Clappison Woods & Waterdown Woods to enhance CH's network of parks







PERMITTING & PLANNING

NATURAL HAZARDS & WATERSHED MANAGEMENT

CONSERVATION LANDS

CORPORATE ADMINISTRATION & OPERATIONS



\$2.2M+

Awarded in grants and funding for projects in 2023, with \$100K secured for CH's Innovation Hub launch



65.9K

Followers on social media (18% increase over 2022) and 24K newsletter subscribers



91%

Customer satisfaction rate for signature park events



CORPORATE ADMINISTRATION& OPERATIONS



CONTINUOUS LEARNING

More than 50 employees have participated in our Emerging Innovation Leaders program



Talent attraction and retention as one of Canada's award-winning top employers



Collaborative and supportive work culture that contributes positively to staff wellbeing









BUDGET SUMMARY



2024 DRIVERS & PRIORITIES

Infrastructure

Infrastructure expansion, improvements, & state of good repair

Growth

Revenue growth from parks, grants, DCR; staffing growth



Legislation

CA Act Regulations, MOU's, & Bill 23 impact mitigation

Risk Management

Floodplain mapping & land management (invasive species, passive recreation areas)



BUDGET OVERVIEW

Total 2024 Budget

\$50.2M provides for growth and new initiatives



Base Municipal Funding Increase

Total base municipal increase of \$475K or 4.2% Less than 24% of total budget



Peel Region Funding

Total Peel Region specific increase of 3.3%



Capital Assets


Continued investment in capital assets via State of Good Repair (SOGR) levy



Conservation Areas

Budgeted operating surplus of \$1.3M Funded entirely by self-sustained revenues







2024 BUDGET SUMMARY

Budget Summary	2024 Budget			2023 Budget	Increase / (Decrease)
Revenue					
Program Revenue	\$	20,687,260	\$	18,713,896	\$ 1,973,364
Municipal Funding	·	11,774,197	'	11,298,835	475,362
Grants, Other Funding & Other Municipal Funding		9,487,756		6,244,081	3,243,675
Internal Chargeback Recoveries		3,342,554		3,022,997	319,557
Transfers from Reserves		3,977,827		2,411,299	1,566,528
Provincial Funding		920,820		810,438	110,382
Total Revenue	\$	50,190,414	\$	42,501,546	\$ 7,688,868
Expenses					
Corporate Administration & Operations	\$	7,084,698	\$	6,968,715	\$ 115,983
Natural Hazards & Watershed Management		7,465,809		6,127,595	1,338,214
Permitting & Planning		5,117,089		5,322,854	(205,765)
Conservation Lands					
Land Management		1,988,579		2,128,364	(139,785)
Parks & Recreation		16,360,173		15,207,419	1,152,754
Debt Financing		631,576		580,126	51,450
Transfers to Reserves		1,898,763		992,337	906,426
Capital		9,643,727	_	5,174,136	 4,469,591
Total Expenses	\$	50,190,414	\$	42,501,546	\$ 7,688,868
Total Budget Surplus	\$	-	\$	-	\$ -



2024 BUDGET: MUNICIPAL FUNDING SUMMARY

Base Municipal Funding	2024 Base Municipal Funding	2023 Base Municipal Funding	ncrease / Pecrease) \$	Increase / (Decrease) %
Operating	\$ 11,029,597	\$ 10,376,835	\$ 652,762	6.3%
Capital	145,000	382,000	(237,000)	(62.0%)
Subtotal	11,174,597	10,758,835	415,762	3.9%
Add: State of Good Repair (SOGR) Levy - Dams & Channels, Buildings	599,600	540,000	59,600	11.0%
Total Base Municipal Funding (Apportioned)	\$ 11,774,197	\$ 11,298,835	\$ 475,362	4.2%

Other Municipal Funding	2024 Budget	2023 Budget	Increase / (Decrease) \$
Emerald Ash Borer	834,000	834,000	-
Floodplain Mapping	649,000	550,000	99,000
Total Other Municipal Funding	\$ 1,483,000	\$ 1,384,000	\$ 99,000



MUNICIPAL APPORTIONMENT

Municipality:	2024 MCVA Apportionment (%)	2024 Apportioned Funding (\$)	2023 MCVA Apportionment (%)	2023 Apportioned Funding (\$)	Increase (%)
Halton Region	87.9309%	\$10,353,158	87.9192%	\$9,933,846	4.2%
City of Hamilton	7.2191%	849,991	7.1961%	813,075	4.5%
Peel Region	4.6278%	544,886	4.6664%	527,249	3.3%
Township of Puslinch	0.2222%	26,162	0.2183%	24,665	6.1%
	100%	\$11,774,197	100%	\$11,298,835	

Conservation Authorities Act, Programs & Services Categories:	2024 MCVA Apportioned Funding (\$)	2024 Peel Region Apportioned Funding (\$)	2023 MCVA Apportioned Funding (\$)
Category 1	\$11,302,815	\$523,072	\$10,818,279
Category 2	471,382	\$21,815	466,882
Category 3	-	1	13,674
Total	\$11,774,197	\$544,886	\$11,298,835



MUNICIPAL FUNDING INCREASE

Base Municipal Funding Drivers	Increase (Decrease)	Change
2023 Base Municipal Funding	\$ 11,298,835	
Reduced Operating Expenses, Compensation, and Inflation	601,312	
State of Good Repair Levy increase	59,600	
Increase in Debt Financing charges	51,450	
Municipal Capital Funding decrease	(237,000)	
Base Municipal Funding Increase	475,362	4.2%
2024 Base Municipal Funding	\$ 11,774,197	



2024 BUDGET: CAPITAL PROJECTS

	Capital Projects		2024 Budget	2023 Budget	Increase / (Decrease)
	Emerald Ash Borer	\$	834,000	\$ 850,000	\$ (16,000)
	Floodplain Mapping		649,000	550,000	99,000
	Dams & Channels SOGR Maintenance		621,000	420,000	201,000
	Flood Forecasting & Warning Program*		35,000	115,000	(80,000)
	Watershed Strategies & Climate Change		80,000	179,000	(99,000)
SS	Fleet Management		224,921	164,023	60,898
WMSS	Other Projects		300,000	355,000	(55,000)
>	Facilities Infrastructure				
	Administration Office & Field Office SOGR		172,000	200,000	(28,000)
	Central Works Operations Centre		2,000,000	1,000,000	1,000,000
	Digital Transformation				
	IT Infrastructure		60,000	98,000	(38,000)
	Total WMSS		4,975,921	3,931,023	1,044,898
	Facility, Infrastructure & Ski Hill		2,668,000	1,163,000	1,505,000
S	Fleet Replacement		252,306	80,113	172,193
arks	Developer Contribution Reserve Projects				
4	Visitor Centres & Crawford Lake Boardwalk		1,747,500	-	1,747,500
	Total Parks		4,667,806	1,243,113	3,424,693
To	tal Capital	\$	9,643,727	\$ 5,174,136	\$ 4,469,591

\$145,000 in Municipal Capital Funding for 2024

*Carryforward balances to be utilized in 2024



2024 BUDGET: FUNDING SOURCES

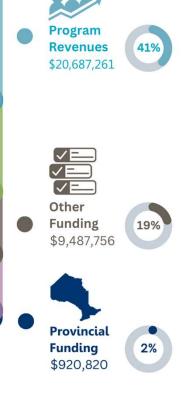
Budget Funding Sources

Total Budget of \$50,190,414

Operating \$40,546,687 Capital \$9,643,727









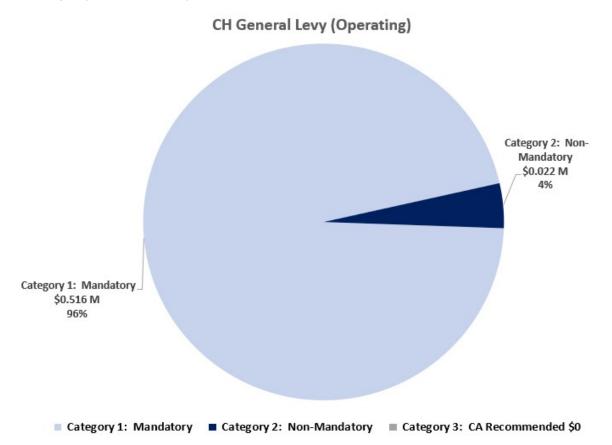
Conservation Halton (CH) 2024 Budget Summary

Peel's Portion, \$000

Funding Source	2023* Approved Budget	2024 Budget	Budget Va 2023 vs. \$	
Operating (General Levy) Category 1: Mandatory	\$487	\$516	\$29	6.0%
Operating (General Levy) Category 2: Non-Mandatory	\$22.4	\$21.8	(\$0.6)	(2.7%)
Capital (Special Levy) Category 1: Mandatory	\$18	\$7	(\$11)	(62.4%)
Capital (Special Levy) Category 2: Non-Mandatory	-	-	-	-
TOTAL	\$527	\$545	\$18	3.3%

^{*}The 2023 Approved Budget has been identified as Categories 1 & 2 for comparison purposes Category 3: CA determined Programs & Services were not identified Note: Numbers may not add up due to rounding

\$0.54 M Category 1 and 2 Impacts



2024 Budget Pressures – Operating (General Levy)

Peel's Portion, \$000

2023 Approved General Levy :	\$509
COLA % • Reduced operating expenses, compensation, and inflation	28
State of Good Repair Levy increase	3
Debt Financing charges increase	2
CVA Shift	(4)
2024 General Levy:	\$538

Capital (Special Levy) O.Reg 404/22 Legislative Change Impacts

2024 CH Capital Budget: \$0.007 M
Category 1 and 2 Impacts

CH SPECIAL LEVY (CAPITAL)



Projects and Service Classifications

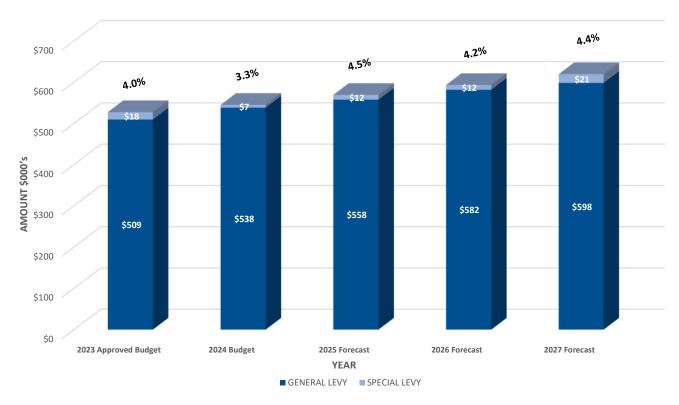
2024 Budget Pressures – Capital (Special Levy)

Peel's Portion, \$000

2023 Approved Special Le	evy: \$18
Special Levy Project Funding Requests:	
Watershed: Watershed Strategy, Property Management	(6)
Infrastructure: IT, Flood Forecasting	(5)
2024 Special Le	evy: \$7

Peel's Portion, \$000

CA 2024 Budget + 3-Year Forecast



Note: Numbers may not add up due to rounding Includes both Mandatory and Non-Mandatory categories in 2025-2027 forecasts

Municipal Apportionment – General & Special Levy

Municipal Funders	icipal Funders 2023 % Apportionment Apportionment		2024 Funding Total \$000 % Char		
Peel Region	4.6664	4.6278	\$545	3.3%	
Halton Region	87.9192	87.9309	\$10,353	4.2%	
City of Hamilton	7.1961	7.2191	\$850	4.5%	
Township of Puslinch	0.2183	0.2222	\$26	6.1%	
TOTAL	100%	100%	\$11,774	4.2%	

Peel's Portion, \$000

Risks in Achieving Council's Direction and Unmet Needs

Risk	Anticipated Costs \$	Risks to Outcomes and Services
Inflation		Assumed at 2.5% on staff compensation
Conservation Areas		Assumes historical trending to be maintained based on post pandemic operations
Planning & Regulations Fees		Assumed to continue to increase based on historical amounts over the last 3 years
Dams & Channels Project Funding	Uncertain - to	Subject to approval from the Province in late Spring 2024
Legal Expenses Actual Increase		Continues to be partly funded by reserves
CA Act Requirements		Potential for increased costs related to estimates and assumptions for requirements
Oak Wilt Disease		Impacts are being determined as this time – to be included in 2025 budget

Efficiencies Implemented to Achieve Council Direction

- Grants, other funding and reserves have been leveraged for operating and capital programs to mitigate cost increases
- Asset Management Plans and State of Good Repair levy phase in resulting in sustainable & stable capital funding.

THANK YOU for your continued support.

