**Region of Peel** working with you

# Information and Technology

Creating an enhanced digital experience by supporting the adoption of digital practices with secure, reliable, and modern technologies



### Information and Technology

# **Core Service**

Vision: Enabling digital government through technology.

**Mission:** To create an enhanced digital experience by supporting the adoption of digital practices with secure, reliable, and modern technologies.

#### **Goals of Service**

- Deliver a unified, end-to-end digital experience developed from the customer's point of view, accessible anywhere, anytime, and from any device.
- Connect siloed and underutilized data by embedding it into service and operations to enable action-oriented decisions.
- Implement technology infrastructure that balances security and privacy needs, with the ability to flex capacity according to demand.
- Create training programs to focus on digital competencies and develop talent models to access in-demand skills.
- Implement and digitize processes that produce improved outcomes and free up resources for higher value actions.



# Interesting facts about this service

## 99.99%

Email messages blocked due to email SPAM, viruses and other threats

## \$5M+

Annual savings generated by the Public Sector Network (i.e., fibre network)

## 300+

Geographic data layers in the Enterprise Geodatabase

### > 30

Cloud native digital applications deployed on Salesforce

# **Achievements**

#### Industry Client Relationship Management case

**study** highlighting our achievements in service delivery through the provision of over 36 different digital applications using a single enterprise platform.

#### Equipped employees with collaboration tools and remote connectivity to

applications and resources, which has enabled 80% of the office-based workforce to work remotely.

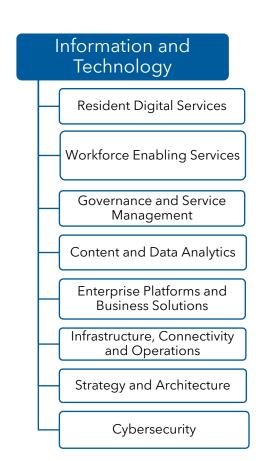
#### **Robotic Process** Automation (RPA) **Case Study** highlights the successful introduction of technology that automates highly manual, repetitive, rulebased processes that handle huge volumes of data. Benefits include cost avoidance, greater accuracy, improve processing cycle times.

#### The **BeSpatial 2022 Gold Innovation Award** for the Census Information Hub. The CIH is an online dynamic tool that provides Statistics Canada with visually illustrated data relevant to our Peel population.

### Information and Technology

## Service delivery model How do we do it

- **Resident Digital Services-** Waste Management, Housing, Affordable Transit, Public Health-vaccinations, food handler and prenatal class registrations
- Workforce Enabling Services- productivity, communication and collaboration technologies for employees (MS Teams, SharePoint, Hybrid meeting rooms), Robotic Process Automation, eSignature
- Governance and Service Management- Support & prioritize technology implementations, support employee service requests
- **Content and Data Analytics** Enable informed decisions through research, business analytics & open data. Creation of dashboards and reporting
- **Enterprise Platforms and Business Solutions-** Enterprise Resource Planning, Enterprise Asset Management, Electronic Medical Records, application portfolio modernization
- Infrastructure, Connectivity and Operations- Public Sector Network-state of the art fiber network
- Strategy and Architecture- IT policies, standards, and strategies
- **Cybersecurity** preventing, detecting, and responding to threatening events



## **Service levels and trends**

## 40.3m

hits in the open data site resulting in 2,955 downloads by 22,133 users

## 277

Service Requests processed by the IT Governance Boards (IT projects and initiatives**)** 

## 47,733

Total number of tickets processed by IT last year

## 73%

Employees affirmed that they have the tools and technology to perform their jobs well

# **Business plan outlook**

## **Planning for the future**

- Accelerate the transition to a digital organization designed to take advantage of data and technology to create streamlined digital government services.
- Invest in modern and secure solutions while continuing to partner with different parts of the organization to modernize applications and retire legacy technical debt.
- Empowering Al Integration: Navigating the Future of Digital Services in the RoP through Platform-anchored Al Pilots. Continuous Improvement
- Service Delivery: Navigating the Critical Role of IT During the Bill 112 Transition: Safeguarding Services, Security, and Continuity. Cybersecurity Enhancements

# **Performance measures and results**

### Benefit Realization Indicator: Value that IT projects deliver e.g. Over \$5M in annual savings from the Public Sector Fibre Network.

## Reduction in technical debt:

Retirement, remediation and consolidation of legacy applications and technology. System Stability Indicators such as cybersecurity effectiveness.

5,400 with malicious URLs were stopped and 11 unsuccessful system breaches. Increase in the number of digital services accessible to the residents of Peel.

End-to-end digitization of 27 priority services.

# **Cost containment**

## **Finding efficiencies**

Efficiencies in the 2024 Budget	Cost Savings \$ Million	Cost Avoidance \$ Million
Savings from continuous improvement initiatives	-	0.03
Adjustments from the ongoing review of budgets	0.3	-
TOTAL	\$0.3	\$0.03

# **Proposed operating budget**

2023 Net Base Budget (In \$Millions)	\$13.6
Cost to maintain 2023 service level	
<ul> <li>Inflation: Labour costs/Goods and services</li> </ul>	\$1.3
<ul> <li>Updated allocation to Tax and Utility services and Peel Living</li> </ul>	(1.7)
Cost containment	(0.3)
<ul> <li>Software licenses and support</li> </ul>	1.2
Sub-total: Cost to maintain 2023 service level	\$0.5
2024 Service demand	
<ul> <li>Budget Request 90 - Information and Technology Security Architect</li> </ul>	\$0.2
2024 Proposed Net Budget Change from 2023	\$0.6
Proposed Total 2024 Net Budget	\$14.2

Information and Technology

# **2024 Budget Request #90**



#### Service Pressure

are becoming more

coordination along

organizations to be

able to successfully

manage risks.

with innovative

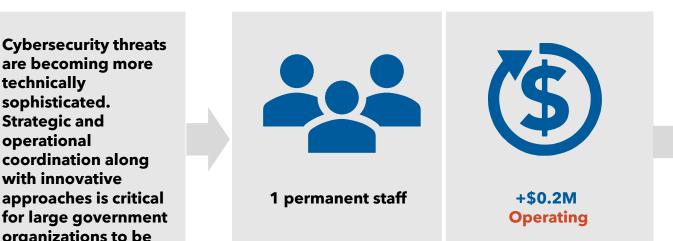
technically

sophisticated.

Strategic and

operational

Investment



#### Service Outcome

A leadership role is required to develop strategic and proactive cybersecurity capabilities, in an effort to keep pace and stay ahead of vulnerabilities and risks.

11

# **2024 Budget Request #124**

## **EAM Maximo Implementation**

#### **Service Pressure**

#### Investment

Funding to sustain the existing Enterprise Asset Management and technical project implementation.

Supports project team resources needed and the Maximo technology version upgrade

+\$6.0M Capital

#### **Service Outcome**

To increase the Peel Region's level of maturity in Asset Management (AM), to improve data accuracy and to reduce legacy systems.

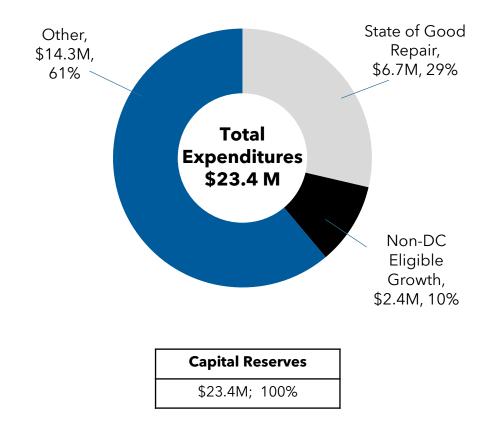




## 2024 Capital Budget \$23.4 million

### Key highlights

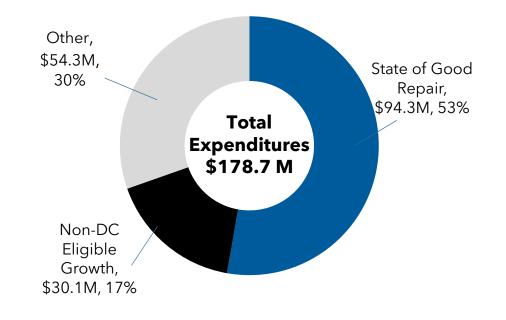
- \$6.3M for ERP Implementation
- \$6.0M for Enterprise Asset Management
- \$3.9M for network and communication infrastructure replacement and upgrades
- \$2.5M for the Workforce Enablement Program
- \$2.0M for Digital Peel
- \$2.0M for Application Portfolio Modernization program



## 2024 10-Year Capital Plan \$178.7 million

#### **Key Highlights**

- \$45.9M for the Workforce Enablement Program
- \$28.0M for Digital Peel
- \$20.0M for Enterprise Asset Management
- \$20.0M for the Application Portfolio Modernization program
- \$16.3M for the replacement of network infrastructure
- \$16.1M for Network & Telephone Infrastructure Enhancement (growth related network costs)
- \$14.0M for Public Sector Network
- \$6.3M for ERP Implementation



Ca	oital Reserves	
<b>ሰ</b> 1	70 714 1000/	

## **Summary of Key Financial Information**

	Resources to Achieve Level of Service	
	2023	2024
Total Expenditures (\$M)	\$14.3	\$14.9
Total Revenues (\$M)	\$0.7	\$0.7
Net Expenditures (\$M)	\$13.6	\$14.2
Full-time Staffing Resources	190.0	191.0
Capital Investment (\$M)		\$23.4
10-Year Capital Investment (\$M)		\$178.7

Outlook Years	2025	2026	2027
Net Increase (\$M)	\$0.8	\$0.2	\$0.2
% Increase	5.7%	1.5%	1.4%